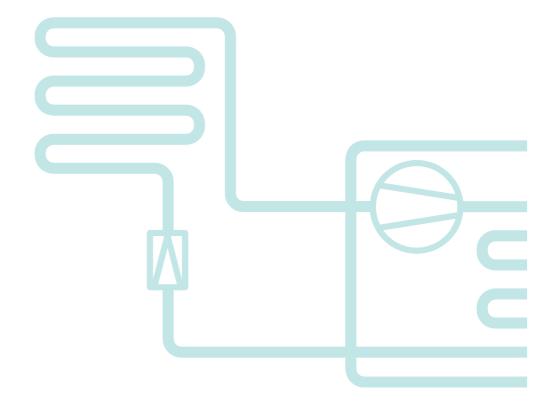


Introduction to Refrigeration Standard EN 378

An introduction for refrigeration contractors and installers to standard EN 378: *"Refrigerating Systems and heat pumps – Safety and environmental requirements"*



Preface

About this publication

European Standard EN 378 relates to safety and environmental requirements in the design, manufacture, construction, installation, operation, maintenance, repair and disposal of refrigerating systems and appliances regarding local and global environments. This booklet introduces the Refrigeration Standard EN 378 to those responsible for refrigeration systems and heat pumps, and especially to Refrigeration, Air Conditioning and Heat Pump Contractors. Following the standard will assist Contractors to design, manufacture, install, commission and maintain refrigeration systems and heat pumps to ensure best practice. In addition, many requirements of local authorities for safety and environmental protection will be taken care of. The Standard shall be given the status of a national standard in each EU member state, either by publication of an identical text or by endorsement, at the latest by May 2017, and any conflicting national standards shall be withdrawn at the latest by May 2017. "Readers should note that there may be additional EU directives, national or local legal requirements (e.g. in relation to ATEX, fire safety and building regulations and safety of pressure systems) and it is the responsibility of the Refrigeration Contractor to understand and comply with such requirements.

The Refrigeration Standard EN 378 is an important source of information which if followed can increase the level of safety of refrigeration installations and help prevent accidents. For all refrigerants there are risks associated with pressure, fire or explosion hazard, or toxicity; this means that both professionals and the public can be compromised if best practices are not followed. The booklet therefore focuses on important points related to the safe use of refrigerants.

To find the complete and precise information, one should buy and read the complete EN 378 standard; this will be available from the National Standards organisation in any EU member state.

References

EN 378-1:2016, EN 378-2:2016, EN 378-3:2016, EN 378-4:2016.

This booklet is funded by:

 AREA - The Voice of European Refrigeration, Air Conditioning and Heat Pump Contractors

Editor:

Stig Rath, National representative (Norway) in Subordinate committee CEN/TC 182/WG 6 Revision of EN 378.

Original concept

Luca Tarantolo, Expert of the CTS - Scientific Technical Committee of the Assofrigoristi Association.

The Introduction booklet is a private non-binding information document not intended as a substitute for EN 378, but assumes that the user uses the complete EN 378: 2016 as the basis for assessment and decision making.

AREA declines any and all liability for any measure taken or not taken on the basis of this document. AREA welcomes comments relating to this publication which will be taken into account in the next revision: Please address comments to the Chairperson of the EN 378 / PED Task Force.

Contents

Preface	page 2
 A few words about Global Warming Important points regarding natural and low-GWP refrigerants 	page 4 page 5
Why do we need a refrigeration standard?	page 6
Life cycle of the refrigerating system	page 6
EN 378 cover most types and sizes of refrigerating systems	page 7
Part 1, 2, 3, and 4 of EN 378 are intended for different roles	page 8
Part 1: Basic requirements, definitions, classification and selection criteria	page 9
Part 2: Design, construction, testing, marking and documentation	page 14
Part 3: Installation site and personal protection	page 17
Part 4: Operation, maintenance, repair and recovery	page 24
D Legislation	page 27

A few words about Global Warming

Refrigerants should be selected with due regard to their potential influence on the global environment (ODP, GWP) as well as their possible effects on the local environment. Evaluation of the environmental performance requires a lifecycle approach. With regard to global climate change the Total Equivalent Warming Impact approach is generally used as the basis (see Annex B of EN 378 Part 1).

The total equivalent warming impact (TEWI) is a way of assessing global warming by combining the direct contribution of refrigerant emissions into the atmosphere with the indirect contribution of the carbon dioxide and other gas emissions resulting from the energy required to operate the refrigerating system over its operational life.

Many factors influence the environmental impact of refrigerating systems, such as:

• Location of the system

- Energy efficiency of the components
- The type of refrigerant
- Service frequency
- Refrigerant leakage rate
- Minimization of heat load
- Control methods

Important points regarding natural and low-GWP refrigerants:

Refrigerant with high operating pressure

R744 (CO₂, Carbon Dioxide) (Safety class A1-refrigerant)

- The high operating pressure will often make these refrigerating systems classified as Category IV in the Pressure Equipment Directive (PED). This category sets the strictest requirements for CE-marking of refrigerating system assemblies.
- Where a release to atmosphere would bring the refrigerant condition to or below the triple point, the refrigerant may solidify. The arrangement of pressure relief devices and associated pipes shall therefore be designed to prevent any blockage of the refrigerant flow.
- Carbon Dioxide is heavier than air, so CO₂-detectors should not be placed on the ceiling or high on the wall, but near the floor. This factor also applies to emergency ventilation systems.

Flammable refrigerants

Safety class A2L refrigerants (low flammability e.g. R32, R1234yf) Safety class A3 refrigerants (higher flammability e.g. R290)

- Refrigerating systems using flammable refrigerants shall be constructed so that any leaked refrigerant will not flow or stagnate so as to cause a fire or explosion hazard in areas within the equipment where components which could be a source of ignition are fitted.
- The flammability demands particular attention to charge limitations based on access categories, location classification of the refrigerating system and the Lower Flammability Limit (LFL) of the refrigerant.
- For proper placement of detectors and ventilation exhaust, one must establish whether the flammable refrigerant used is heavier or lighter than air.

Flammable and toxic refrigerant

Safety class B2L-refrigerant. R717 (ammonia)

- Refrigerating systems with ammonia demand particular attention to charge limitations because of the refrigerant's properties of both flammability and toxicity. In EN 378 Part 1, one can calculate the maximum refrigerant charge based on flammability or toxicity, and the lowest of these will apply as the upper limit.
- In addition to fire and personal protection requirements detailed in EN 378 Part 3, it is important to draw attention to the danger of panic that often follows an unexpected leakage of ammonia, largely due to the fact that it is very detectible by smell at extremely low and non-harmful concentrations.
- Ammonia gas is generally lighter than air, so detectors should be placed on the ceiling or high on the wall. This factor also applies to emergency ventilation systems.
- EN 378 also covers requirements for safety measures for leakage of ammonia in the liquid phase.

Why do we need a refrigeration standard?

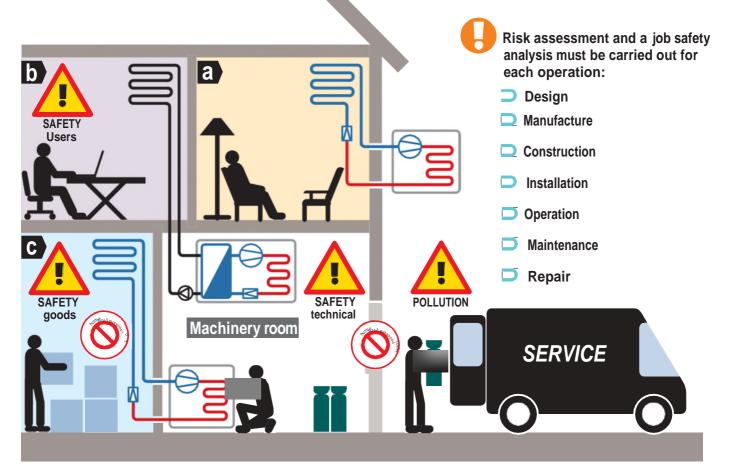
A Standard facilitates our everyday life. It increases safety and can be used to rationalize operations. Refrigeration Standard EN 378 ensures that applicable refrigerating systems are appropriate for their intended use.

A refrigerating system is a complex technical installation with many hazards. Risks associated with refrigerating systems are:

- Mechanical, from moving parts of machinery.
- Electrical, multiple power circuits with both high and low voltage.
- **Thermal,** compressors, heat exchangers and pipes with very high or low surface temperatures, as well as expansion and contraction of material.
- Chemical, refrigerants, oils, heat transfer fluids, and insulation can cause: fire poisoning pollution

Life cycle of the refrigerating system

EN 378 applies to all stages of the life of a refrigerating system (except for final disposal of equipment)



EN 378 covers most types and sizes of refrigerating systems

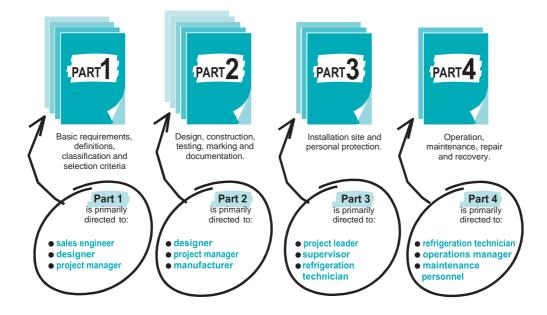
EN 378 applies to:

- a) refrigerating systems (which includes heat pumps), stationary or mobile, of all sizes
- b) secondary cooling or heating systems;
- c) the location of the refrigerating systems;
- Parts replaced and components added to existing refrigerating systems after publication of EN 378 if they are not identical in function and capacity;
- e) new refrigerating systems,
- f) extensions or modifications of existing systems,
- g) existing stationary systems being transferred to and operated on another site.
- h) the conversion of a system to another refrigerant type.

EN 378 does not apply to:

- a) refrigerating systems and heat pumps which were manufactured before the date of publication of EN 378
- b) Systems using refrigerants other than those listed in Annex E of EN 378 Part 1
- c) vehicle air conditioning systems covered by a specific product standard (e.g. ISO 13043)

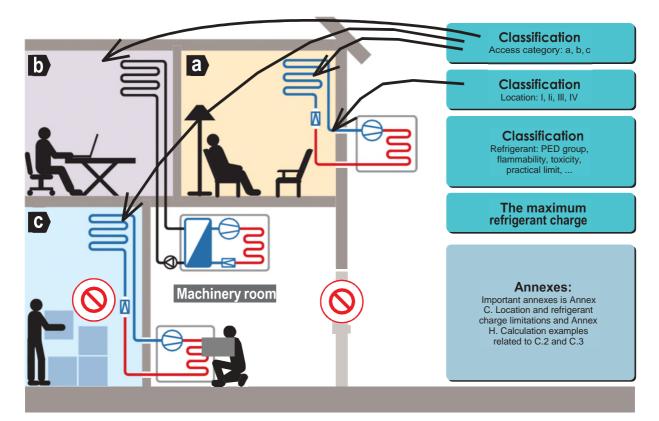
EN 378 consists of four parts

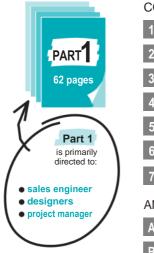


Part 1, 2, 3, and 4 are intended for different roles

	EN378 PART	Part 1	Part 2	Part 3	Part 4
	Plant/Equipment Designer				
	Plant/Equipment Manufacturer				
PEOPLE	Plant/Equipment Installer				
INTERESTED	Service/Maintenance personnel				
	Building / Plant Owner / Operator / Manager				
	Building Designer				
	Design				
	Pre-assembling				
	Installation				
	Putting into Operation				
	Commissioning				
LIFECYCLE ACTIVITY INTERESTED	Operating				
INTERESTED	In-service Inspection				
(activity according	Leakage checking				
to EN 13313, Competence of	General Maintenance				
Personnel)	Circuit Maintenance				
	Decommissioning				
	Removing Refrigerant				
	Dismantling				

Part 1: Basic requirements, definitions, classification and selection criteria





Part 1 contains definitions of direct and indirect systems, classification of access category a, b, or c, location classification of refrigerating systems I, II, III or IV, division of refrigerants according to flammability and toxicity (A1, A2L, A2, A3, B1, B2L, B2 and B3), and Annex E, which lists technical and chemical information about each individual refrigerant.

CONTENTS:

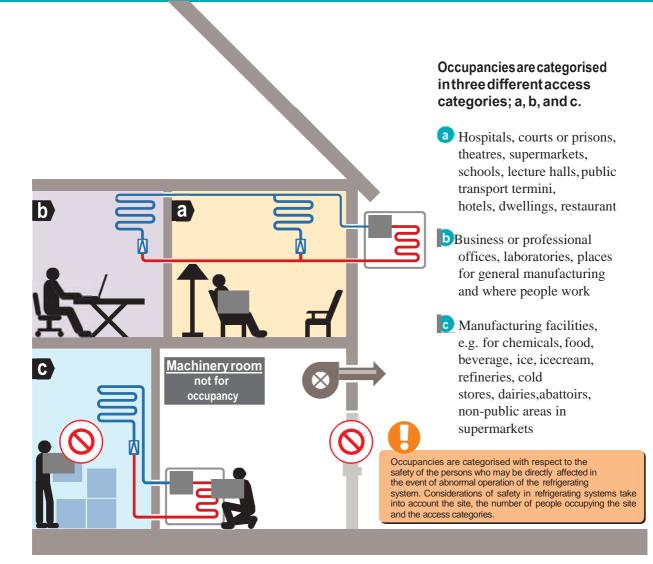
1 Scope

- 2 Normative references
- 3 Terms, definitions and abbreviated
- 4 terms Symbols and abbreviated
- 5 terms Classification
- 6 Quantity of refrigerant
- 7 Space volume calculations

ANNEXES:

- A Equivalent terms in English, French and German
- **B** Total Equivalent Warming Impact (TEWI)
- **C** Location and refrigerant charge limitations
- D Protection for people who are inside cold rooms
- E Safety classification and information about refrigerants
- **F** Special requirements for ice rinks
- **G** Potential hazards for refrigerating systems
- H Calculation examples related to C.2 and C.3

Clause 5.1 Access categories



Clause 5.3 Location classification of refrigerating systems

There are four classes of location for refrigerating systems

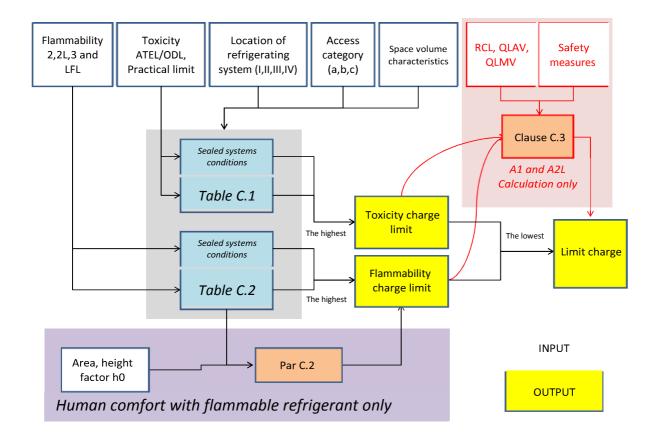
Category Description	
	g system or refrigerant-containing parts e occupied space.
	and pressure vessels are either located in a machinery room or in the nd pipework including valves may be located in an occupied space.
All refrigerant- machinery room	ontaining parts are located in a or open air
	ontaining parts are lilated enclosure.
PROPANE RESP.	Frigadon

10

EN 378, Part 1, Annex C - Refrigerant charge limit requirements

- The most important parameters for determining the maximum refrigerant charge are the flammability of the refrigerant and/or toxicity, location classification of refrigerating systems and access category.
- For Al and A2L refrigerants, there is also a possibility to increase the maximum refrigerant charge if additional safety measures are implemented (e.g. natural or mechanical ventilation, safety shut-off valves and safety alarm in conjunction with a gas detection device, etc.). See Clause C.3.

Maximum limit refrigerant charge calculation:



See page 13 , information about refrigerants, and page 14, examples of Table C.1 and Table C.2.

Annex E provides information about chemical name, chemical formula, safety class, PED fluid group, practical limit, acute-exposure toxicity limit (ATEL) or oxygen deprivation limit (ODL), lower flammability limit (LFL), and other information necessary to calculate the maximum refrigerant charge.

IMPORTANT: Systems using refrigerants other than those listed in Annex E of EN 378 are not covered by the standard

Example of table of refrigerants in Annex E:

Refrigerant number	Chemical name b	Chemical formula	Safety class	PED m fluid	Practical limit d	ATEL/ ODL	LFL h	Vapour density 25°C, 101,3 kPa a	Nolecular mass a	Normal boiling point a	ODP a e	GWP I	GWP a f (AR5)	Auto ignition temper ature
				group			(kg/m3)	(kg/m3)		(°C)		(100 yr ITH)	(100yr ITH)	(°C)
1270	Propene (propylene)	CH ₃ CH = CH ₂	A3	1	0,008 i	0,001 7 j k	0,046	1,72	42,1	- 48	0	2	2	455
600	Butane	CH ₃ CH ₂ CH ₂ CH ₃	A3	1	0,008 9 i	0,002 4 j k	0,038	2,38	58,1	0	0	4	4	365
717	Ammonia	NH ₃	B2L	1	0,000 35 i	0,000 22 j	0,116	0,700	17,0	- 33	0	0	0	630
744	Carbon dioxide	CO2	A1	2	0,1 i	0,072 j	NF	1,80	44,0	– 78 c	0	1	1	ND

NA signifies not applicable. ND signifies not determined. NF signifies non-flammable.

a The vapour density, molecular mass, normal boiling point, ODP and GWP (AR5) are not part of EN 378 and are provided for information purposes only.

b The preferred chemical name is followed by the popular name in parentheses.

c Sublimation temperature. Triple point is -56,6 °C at 5,2 bar.

d Determined according to 5.2 of this standard.

e Adopted under the Montreal Protocol.

f Data from IPCC Assessment Report V (AR5); for HCs which are not included in AR5, data from F-Gas regulation N° 517/2014.

g Acute-Toxicity Exposure Limit (ATEL) or Oxygen Deprivation Limit (ODL), whichever is lower values taken from ISO 817.

h Lower Flammability Limit.

i Practical limit values are grandfathered according to 5.2.

j ATEL/ODL values are changed in comparison to EN 378–1:2008+A2:2012 according to data from ISO 817.

k No cardiac NOEL value available, value determined according to ISO 817.

I Data from European F-Gas regulation N° 517/2014; for CFCs and for HCFCs which are not included in F-Gas regulation N° 517/2014, data from IPCC assessment report IV.

m PED = Pressure Equipment Directive 2014/68/EU.

n According to the test conditions in ISO 817, the refrigerant is classed as 2L, however the PED fluid group is 2, based on CLP Regulation (EC) 1272/2008.

One table based on toxicity, one table based on flammability

Refrigerant charge limits shall be calculated according to Table C.1 and Table C.2 depending on the toxicity and/or the flammability of the refrigerant.

Where more restrictive national or regional regulations exist, they take precedence over the charge limit requirements of EN 378.

Toxicity		ccess	Location classification						
class	Ca	ategory	Ι	II	III	IV			
		а	Toxicity limit × Roon	n volume or see C.3					
	b	Upper floors without emergency exits or Below ground floor level	Toxicity limit × Room volume or see C.3			The charge			
A		Other	No charge restriction ^a		No charge restriction ^a	requirements based on toxicity shall be			
	с	Upper floors without emergency exits or Below ground floor level	Toxicity limit × Room volume or see C.3		assessed according to location I, II or III, depending on the location of the				
		Other	No charge restriction ^a			ventilated enclosure			

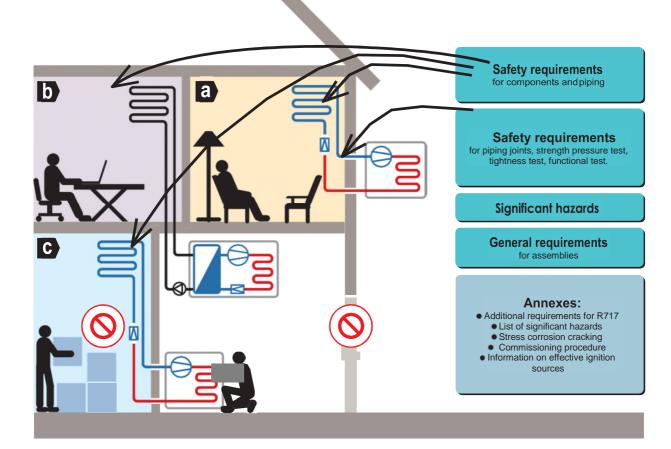
Example of charge limit requirements for refrigerating systems based on toxicity (From Table C.1)

Flammability				Location classification					
class		Access category		I	II	III	IV		
		Human comfort		According to C.2 and of m_2 or 1,5 kg	Not				
	a	Other	Below ground	Only sea 20 % × LFL × Ro more	more than 5 kg c				
		applications	Above ground	Only sea 20 % × LFL × Ro more	8				
3		Human comfort		According to C.2. and of m_2 or 1,5 kg	Not	Refrigerant charge not more than			
	b	Other	Below ground	20 % × LFL × Roo than 1 kg a	more than 10 kg ^c	m3			
	с	applications	Above ground	20 % × LFL × Roo than 2,5 kg	m volume and not more	0			
		Human comfort		According to C.2. and of m ₂ or 1,5 kg.	No				
		Other	Below20 % × LFL × Room volume and not mgroundthan 1 kg c		m volume and not more		charge restrictio n ^c		
		applications	Above ground	20 % × LFL × Room volume and not more than 10 kg ^c	20 % × LFL × Room volume and not more than 25 kg ^c				

^a m₂ = 26 m³ × LFL. ^D m₃ = 130 m³ × LFL. ^C For open air, EN 378–3:2016, 4.2 applies and, for machinery rooms, EN 378–3:2016, 4.3 applies.

Example of charge limit requirements for refrigerating systems based on flammability (From Table C.2)

Design, construction, testing, marking and documentation





Part 2: 7

Part 2 of the standard is primarily for manufacturers and includes requirements for pressure (maximum allowable pressure, strength test), pipe fittings, valves, pressure relief devices (e.g. safety relief valves). Part 2 is harmonized with the Pressure Equipment Directive (PED), which

Part 2 is harmonized with the Pressure Equipment Directive (PED), which means that if one follows the standard one will at the same time meet the related requirements of PED.

Part 2: Design, construction, testing, marking and documentation

CO	NTENT:
1	Scope
2	Normative references
3	Terms, definitions and abbreviated terms
4	Significant hazards
5	Safety requirements
6	Requirements for assemblies
AN	NEXES:
Α	Additional requirements for refrigerating systems containing R717
В	Determination of category for components and refrigerating system assemblies
	Requirements for intrinsic safety test List of significant hazards
D	List of significant hazards
Ø	Assessment of assemblies for compliance with directive 2014/68/EU
F	Examples for arrangement of pressure relief devices in refrigerating systems
G	Checklist for external visual inspection of the installation
H	Stress Corrosion Cracking
	Leak simulation test for A2L, A2, A3, B2L, B2, B3 refrigerants
J	Commissioning procedure
Κ	Information on effective ignition sources
ZA	Relationship between this European Standard and the Essential Requirements of EU Directive 2014/68/EU (Pressure Equipment Directive)

ZB Relationship between this European Standard and the Essential Requirements of EU Directive 2006/42/EU (Machinery Directive)

Protection devices:

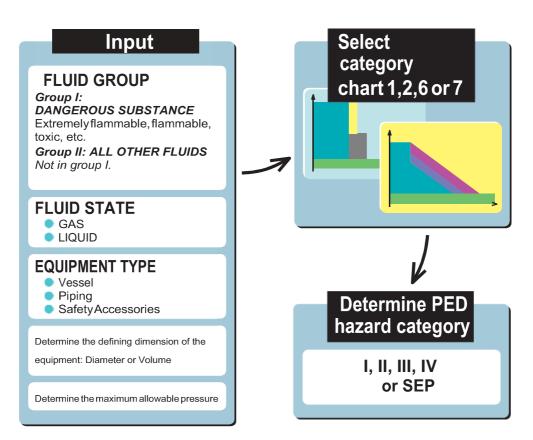
Sections 6.2.5 and 6.2.6 of EN 378 Part 2 deal with the application of protection devices to refrigerating systems and secondary heat transfer circuits.

Protection devices include safety switching devices for limiting pressure and pressure relief valves for relieving excessive pressure.

EN 378 provides four flow charts (Figure 1, Parts A B C and D) to allow the refrigerating system designer to determine the appropriate devices for each part of the system.

Section 6.2.14 deals with protection against fire and explosion hazards

PED: Determination of category for equipment



Once it is determined that the equipment is covered by the PED, the classification has 6 steps:

- 1. Determine the type of pressure equipment being considered
- 2. Determine the state of the fluid in the equipment
- 3. Determine the hazard group of the fluid in the equipment
- 4. Select the appropriate hazard category chart
- 5. Determine the maximum allowable pressure and the defining dimension of the equipment
- 6. Determine the PED hazard category

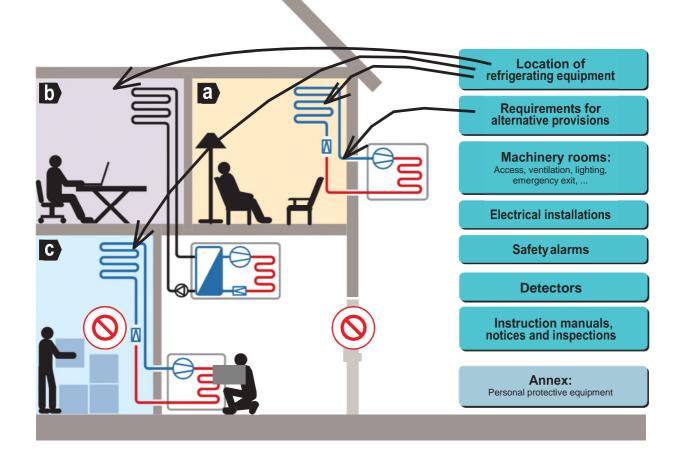
Pressure Testing:

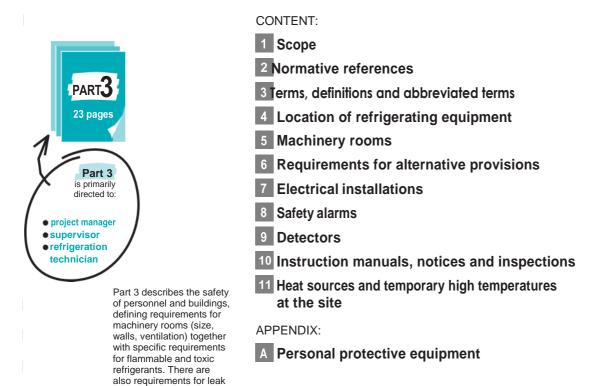
Section 6.3 of EN 378 Part 2 deals with testing of refrigerating systems before they are put into service. Four tests are detailed:

- a) strength pressure test;
- b) tightness test;
- c) functional test of safety switching devices for limiting the pressure;
- d) conformity test of the complete installation.

For the strength pressure test, Section 6.3.2 provides guidance on when to use 1.1 x Ps or 1.43 x Ps for components and piping joints. Testing requirements for piping of Category I are different to those for Category II.

Part 3: Installation site and personal protection





detectors, alarm systems, personal protective equipment and first aid in

this section

Clause 5 Machinery rooms

EN 378 distinguishes between machinery rooms intended to contain components of the refrigerating system and other equipment, and separate refrigeration machinery rooms intended to contain only components of the refrigerating system.

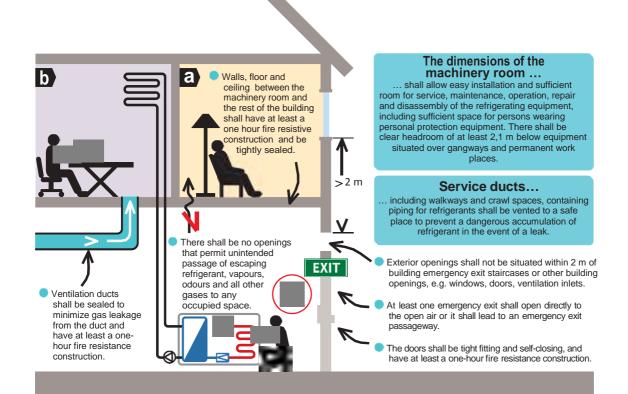
The advantage of a separate refrigeration machine room is the possibility to perform inspection, maintenance and repair, and even let an alarm close down the power supply to the refrigeration system only, without having to take into account any other equipment.

The many requirements for a machinery room to be in accordance with EN 378 are listed in Clause 5:

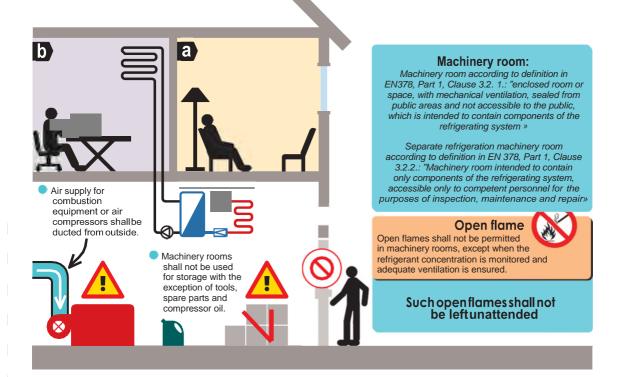
- 5.1. Access to machinery rooms
- **5.2.** Venting from or through the machinery room
- **5.3.** Combustion equipment and air compressors
- 5.4. Open flame
- 5.5. Storage

- 5.6. Remote emergency switch
- 5.7. Exterior openings of the machinery room
- 5.8. Piping and ducting
- 5.9. Normal lighting
- 5.10. Emergency lighting
- 5.11. Dimensions and accessibility
- 5.12. Doors, walls and ducts
- 5.13. Ventilation
- 5.14. Machinery rooms for groups A2L, A2, A3, B2L, B2 and B3 refrigerants

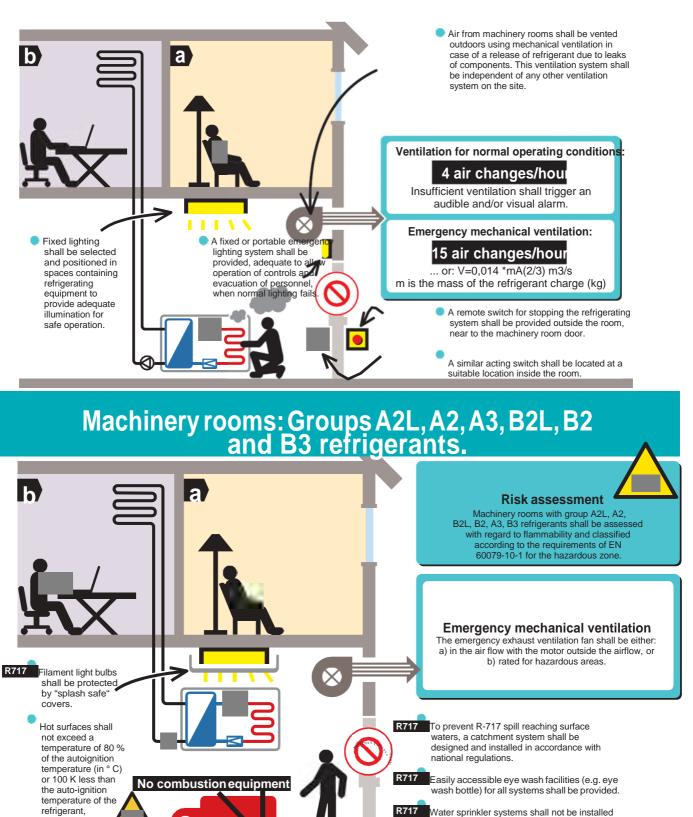
Machinery rooms: Building requirements and personal safety



Machinery rooms: Combustion equipment, air compressors, storage and open flame.



Machinery rooms: Lighting, ventilation, and emergency switches



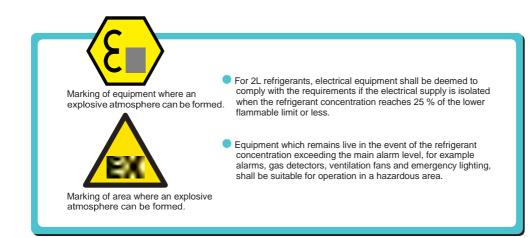
R717 Water sprinkler systems shall not be installed in machinery rooms with R-717 refrigerating systems unless certain conditions are fulfilled

whichever is

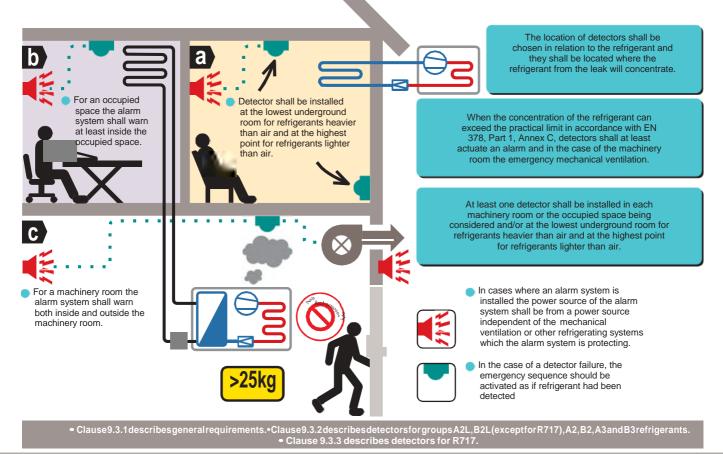
higher.

Electrical installations

 The general electrical installation of the refrigerating and other equipment including lighting, power, etc., shall conform to national regulations. The electrical power supply to a refrigerating system shall be electrically arranged so that it can be switched off independently of the electricity supply to other electrical equipment in general and, in particular, to any lighting system, ventilation unit, alarm and other safety equipment.



Alarms and detectors



21

Instruction manuals, notices and inspections

Machinery rooms shall be clearly marked as such on the entries together with warning notices that unauthorised persons shall notenter and that smoking, open (naked) flames are prohibited. Additionally, warning notices shall be displayed prohibiting unauthorised operation of the system.



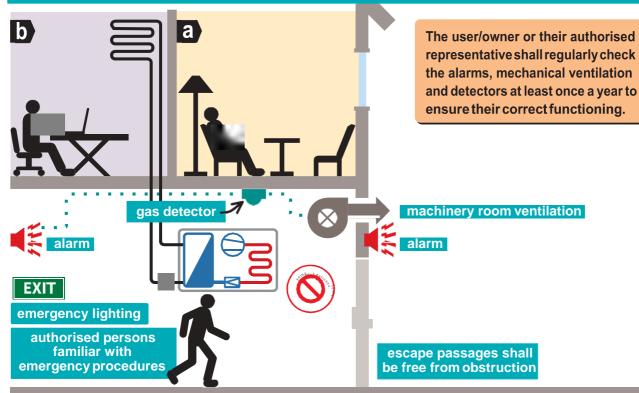


- Door to machinery room should be clearly marked with:
- No access for unauthorized personnel
- Smoking and open flame prohibited
- Unauthorized operation of the refrigeration system is prohibited

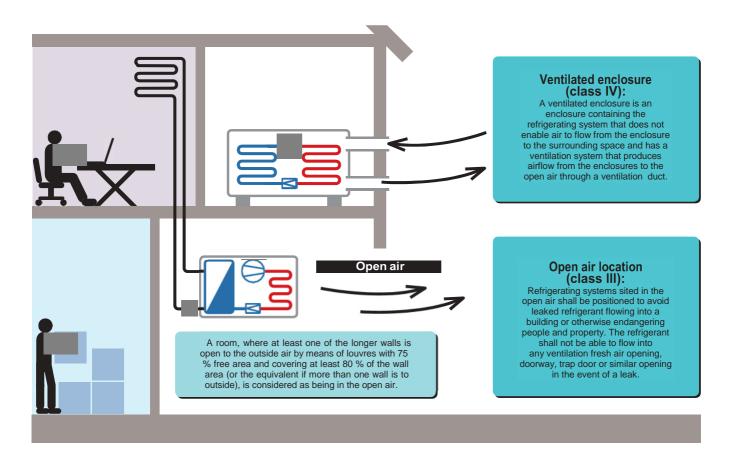
Refrigerating systems which contain more than 10 kg of A3 and B3 refrigerants that are located in open air shall be clearly marked on the entrances to the restricted area, together with warning notices indicating that unauthorised persons shall not enter and that smoking, naked flames and other potential sources of ignition are prohibited.

Anotice indicating the procedures to be adopted in the event of an alarm shall be clearly visible within the occupied space

Visual inspection of the site



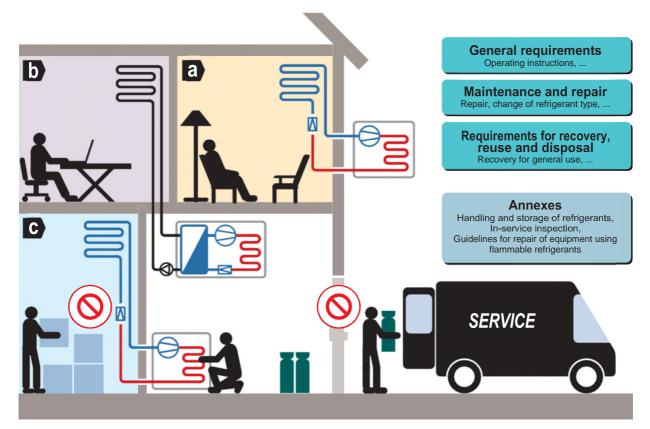
Location of refrigerating equipment

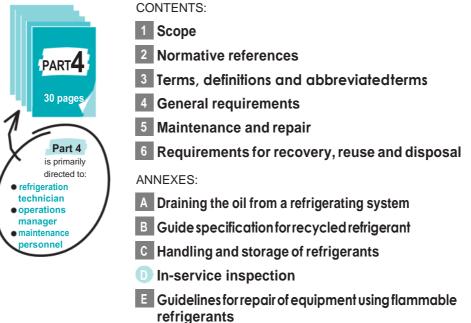


EN 378, Part 3, Clause 4, defines requirements and directions for location of refrigerating equipment. There are greater limitations for equipment located in occupied spaces than for a machinery room, open air or ventilated enclosure located within an occupied space.

EN 378, Part 1, Clause 5, defines access categories and refrigerating system classification.

Part 4: Operation, maintenance, repair and recovery





Part 4 of the standard contains many useful tips for the refrigeration technician, such as Clause 5 "Maintenance and repair", and Appendix D "In-service inspection". The standard also emphasizes requirements for recycling, reuse and disposal of refrigerant.

Currently safe use of flammable refrigerants is emphasised. Therefore particular points from Appendix E are highlighted on the following page.

The following is an extract from Annex E.

E.1 General requirements for equipment

Only competent persons that are trained in the use of flammable refrigerants are permitted to open equipment housings or to break into the refrigerant circuit.

E2.2 Repairs to sealed components

The relevant power feed should be switched off before the sealed components are opened. If it is not necessary to switch off the relevant electrical components for repair work, the concentration in the atmosphere in the area concerned should be monitored continuously in order to be able to warn people about a potentially dangerous situation.

E.3 Repairs to refrigerating system

The following procedure should be followed before working on the refrigerant circuit:

- **a)** remove refrigerant (specify the residual pressure);
- **b)** purge circuit with inert gas (e.g. nitrogen);
- c) evacuate to a pressure of 0,3 (abs.) bar (or 0,03 MPa);
- d) purge again with inert gas (e.g. nitrogen);
- e) open the circuit.

The area should be checked with an appropriate refrigerant detector prior to and during any hot work to make the technician aware of a potentially flammable atmosphere.

If compressors or compressor oils are to be removed, it should be ensured that it has been evacuated to an acceptable level to ensure that there is no flammable refrigerant remaining within the lubricant.

Only refrigerant recovery equipment designed for use with flammable refrigerants should be employed.

In the case of refrigerating systems with an indirect system, the heat-transfer fluid should be checked for the possible presence of refrigerant.

After any repair work, the safety devices, for example refrigerant detectors and mechanical ventilation systems, should be checked and the results recorded. It should be ensured that any missing or illegible label on components of the

refrigerant circuit is replaced. Sources of ignition should not be used when searching for a refrigerant leak.

E.4 Requirements for the competent persons

Maintenance and repair requiring the assistance of other skilled personnel should be carried out under the supervision of the person competent in the use of flammable refrigerants. Any person conducting servicing or maintenance on a system or associated parts of the equipment should be competent according to EN 13313.

Persons working on refrigerating systems with flammable refrigerants should have competence in safety aspects of flammable refrigerant handling supported by evidence of appropriate training. This will include the following requirements

- knowledge of legislation, regulations and standards relating to flammable refrigerants;
- detailed knowledge of and skill in handling flammable refrigerants, personal protective equipment, refrigerant leakage prevention, handling of cylinders, charging, leak detection, recovery and disposal.

Evacuation:

Section 5.3.8 of EN 378 Part 4 deals with the vacuum procedure for refrigerating assemblies. A vacuum level of less than 270 Pa (absolute) is required for systems in general, with a deeper vacuum for smaller systems as required.

A repeat evacuation (e.g. double or triple evacuation) can be carried out as determined by the competent person.

The aim of the evacuation process is to ensure all moisture is removed from the system prior to charging, and to ensure there are no leaks. (It should be noted that some low-temperature systems operate in a sub-atmospheric vacuum, e.g. ammonia systems evaporating below -33.3C.

Legislation*

EN 378 provides a means of proving conformity with some relevant European directives. While all four parts of the first edition (2000) were harmonised with European Directive 97/23/EC (The "Pressure Equipment Directive") when the standard was revised in 2008 it was concluded that it was only appropriate to harmonise part 2 ("Design, construction, testing, marking and documentation") with the PED 2014/68/EU. EN 378 Part 2 was also harmonized at that time with European Directive 98/37/EC (The "Machinery Directive"). Harmonisation means that, once the link between the directive and the standard has been cited in the Official Journal of the European Union and at least one member state has implemented it as their national standard, compliance with specific clauses can be presumed to indicate conformity with the equivalent essential safety requirements of the directive.

EN 378 is not, however, a legal requirement in its own right. It is possible to install a system in compliance with all relevant regulations, including PED and MD, without following the requirements of EN 378. It is also not a complete design guide for refrigerating systems. It only addresses topics that are not fully covered elsewhere. For example it does not give complete guidance on electrical safety, only on aspects which are relevant to refrigeration and which are not adequately addressed elsewhere. It does not provide presumption of conformity with all relevant European directives, only those which are specifically mentioned in Annex Z in each of the four parts. At present this means that conformity can only be presumed with respect to design, construction, testing, marking and documentation requirements for the PED and the MD, not for any other directives and not for any other aspects of the directive 99/92/EC (The "ATEX Workplace" directive") or directive 2006/95/EC (The "Low Voltage directive").

Any system using a "dangerous substance" as defined in CLP Regulation is required to meet the requirements of those regulations. Following the requirements of EN 378 in full does not provide a presumption of conformity with regard to flammability.

Below is listed a summary of relevant EU legislation, not intended to be a comprehensive guide to EU law:

- Machinery Directive (MD)
- Pressure Equipment Directive (PED)
- ATEX 'Equipment' Directive: equipment and protective systems intended for use in potentially explosive atmospheres
- ATEX 'Workplace' Directive: occupational health and safety in potentially explosive atmospheres
- CLP Regulation (for Classification, Labelling and Packaging)
- F-gas Regulation
- Low Voltage Directive (LVD)
- ADR Regulations for drivers: The European Agreement Concerning the International Carriage of Dangerous Goods by Road
 - * This section reprinted by kind permission of the Institute of Refrigeration UK